Underplanting The Blossom Tree

Costas Lymbouris





Autumn Colours



- Not much to see around the tree between spring and autumn and over winter
- Need to provide additional interest to the spring and autumn 'fireworks'
- Provide more lasting interest for views from the house

Underplanting



Shade under large Acer


Underplanting



- Could repeat the above, it works
- But sometimes you need inspiration to try something different?

To move creativity up a notch

 and overcome the fear of turning a focal point into an eyesore



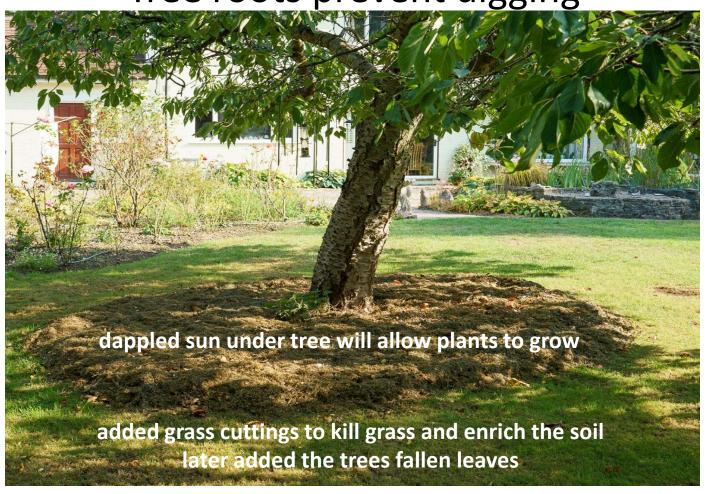
- In the short time available to me, I can't provide the steps that might lead to a successful outcome
- But there is someone who can and she does it in 4-minutes.
- Margaret Roach video on underplanting on her website https://awaytogarden.com/10-thoughts-on-successful-underplanting

Ephemerals

- Margaret Roach says "Use an assortment of bulbs and ephemerals to extend the period of interest and plant multiples of the same plant"
 - Ephemerals are herbaceous plants that do not like the heat of summer
 - They appear above ground in autumn to spring
 - Recede below ground in the heat of early summer



Making a start – Sep 2020 Tree roots prevent digging



Tree Roots Prevent Digging

- 10 weeks later, removed material that had not decayed (mainly moss)
- Covered area with garden compost then topped with leaf mould
- Its then time to arrange the plants


November 2020




December 2020



January 2021



January 2021



February 2021



March 2021



aided by polyanthus


April 2021



Late April 2021




May 2021



Heuchera & Polyanthus work well with blue Anemone



6-months after planting, border 'filling out'









Questions